Sri Sathya Sai College for Women, Bhopal

Accredited 'A' Grade by NAAC





Analytical Report

of

Student's Feedback 2022-23

STUDENT FEEDBACK

(Designed by the College Feedback Committee)
























































An Educational institution aims at overall development of students. The students are the most important stakeholders of Higher education system. The interest and participation of students at all levels in both internal quality assurance and external quality assurance plays a central role. Students are always welcomed for giving their valuable suggestions, feedback for fulfilling their expectations and aspirations. An online questionnaire was prepared and given to students inviting their views regarding the facilities provided to them by college. The views and suggestions of the students has been reviewed and balanced decision has been made for their betterment.

The analysis as follows.....

Feedback Type: Online

Direct Link URL: https://forms.gle/BHz7uEoArDKnWyGf7

Total number of students recorded feedback – 121

Student Feedback Form(Google Form)

Students Feedback Form 2022-23

Students Feedback Form 2022-2023

| * Requi | red |
|---------|--|
| COUR | SE & TEACHING EVALUATION : |
| | Q 1. The course was organized in a manner that helped to understand the |
| | underlying concepts <i>Mark only one oval.</i> Strongly Agree |
| | Agree Neutral |
| | Disagree Disagree |
| | |
| | Q 2. The course gave the student confidence to do more advanced work in the *subject |
| M | ark only one oval. |
| | Strongly Agree |
| | Agree Neutral |
| | Strongly Disagree |

Disagree

Q 3. The syllabus was taught thoroughly in the class *

| Mark | only one oval. |
|--------|---|
| | Strongly Agree |
| | Agree |
| | Neutral |
| | Strongly Disagree |
| Q 4. | Disagree The internal assessment system (CCE) was fairly operated * |
| Mark d | only one oval. |
| | Strongly Agree |
| | Agree |
| | Neutral |
| | Strongly Disagree |
| Q 5. | Disagree Information Technology is effectively used in teaching * |
| Mark | only one oval. |
| | Strongly agree |
| | Agree |
| | Neutral |
| | Strongly disagree |
| | Disagree |
| Q6. | The environment of the college is eco-friendly * |
| | Mark only one oval. |
| | Strongly agree |
| | Agree |
| | Neutral |
| | Strongly disagree |
| | Disagree |

Students Feedback on Teachers:

| Q 7. How well the teacher prepares for Online/Offline class * |
|--|
| Mark only one oval. |
| Excellent |
| Very Good |
| Good |
| Satisfactory |
| Needs Improvement Q 8. How well was the teacher able to communicate? * |
| Mark only one oval. |
| Excellent |
| Very Good |
| Good |
| Satisfactory |
| Needs Improvement |
| Q 9. Accessibility of the teacher in and out of the class? * |
| Mark only one oval. |
| Excellent |
| Very Good |
| Good |
| Satisfactory |
| Needs Improvement |
| Q10. Sincerity and commitment of the teacher? * |
| Mark only one oval. |

| | Excellent |
|--------|---|
| | Very Good |
| | Good |
| | Satisfactory |
| | Needs Improvement |
| | |
| | |
| Q11. I | nterest generated by teacher in the subject: * |
| Mark c | only one oval. |
| | Excellent |
| | Very Good |
| | Good |
| | Satisfactory |
| | Needs Improvement |
| Q 12. | Attitude of teacher towards extracurricular activity: * |
| Mark c | only one oval. |
| | Excellent |
| | Very Good |
| | Good |
| | Satisfactory |
| | Needs Improvement |
| | DENTS SUPPORT SYSTEM: What is your opinion about the library holding in the course? * |
| | Mark only one oval. Excellent |
| | Very Good |
| | Good |
| | Satisfactory |
| | Needs Improvement |

| Q 14. Laboratory and computer facilities available in the College: * |
|--|
| Mark only one oval. |
| Excellent |
| Very Good |
| Good |
| Satisfactory |
| Needs Improvement |
| Q 15. The Advisor-advisee system of the College: * |
| Mark only one oval. |
| Excellent |
| Very Good |
| Good |
| Satisfactory |
| Needs Improvement |
| Q 16. How do you find the College administrative staff? * Mark only one oval. |
| |
| Excellent |
| Very Good |
| Good |
| Satisfactory |
| Needs Improvement Q 17. Career and Placement related counselling, Workshops & lecture |
| conducted in the College: |
| Mark only one oval. |
| Excellent |
| Very Good |
| Good |
| Satisfactory |
| Needs Improvement |

BASIC FACILITIES FOR STUDENTS:

| Q 18. | Canteen * |
|--------|--|
| Mark o | only one oval. |
| | Excellent |
| | Very Good |
| | Good |
| | Satisfactory |
| Q 19. | Needs Improvement Drinking Water * Mark only one oval. |
| | Excellent |
| | Very Good |
| | Good |
| | Satisfactory |
| Q 20. | Needs Improvement Parking * |
| | |
| Mark o | only one oval. |
| Mark | only one oval. Excellent |
| Mark o | • |
| Mark o | Excellent |
| Mark o | Excellent Very Good |
| Mark o | Excellent Very Good Good |
| | Excellent Very Good Good Satisfactory |
| Q 21. | Excellent Very Good Good Satisfactory Needs Improvement |
| Q 21. | Excellent Very Good Good Satisfactory Needs Improvement Class rooms * |
| Q 21. | Excellent Very Good Good Satisfactory Needs Improvement Class rooms * only one oval. |
| Q 21. | Excellent Very Good Good Satisfactory Needs Improvement Class rooms * only one oval. Excellent |
| Q 21. | Excellent Very Good Good Satisfactory Needs Improvement Class rooms * only one oval. Excellent Very Good |

| Q 22. | Q 22. Toilet * | | | | | | | | |
|----------|--|--|--|--|--|--|--|--|--|
| Mark c | only one oval. | | | | | | | | |
| | Excellent | | | | | | | | |
| | Very Good | | | | | | | | |
| | Good | | | | | | | | |
| | Satisfactory | | | | | | | | |
| | Needs Improvement | | | | | | | | |
| | | | | | | | | | |
| Q 23. | Health Care Facilities * Mark only one oval. | | | | | | | | |
| | Excellent | | | | | | | | |
| | Very Good | | | | | | | | |
| | Good | | | | | | | | |
| | Satisfactory | | | | | | | | |
| | Needs Improvement | | | | | | | | |
| | | | | | | | | | |
| | | | | | | | | | |
| STUDENTS | PROGRESSION: | | | | | | | | |
| Q 24. | Support by the College for availing Scholarships * | | | | | | | | |
| Mark c | only one oval. | | | | | | | | |
| | Excellent | | | | | | | | |
| | Very Good | | | | | | | | |
| | Good | | | | | | | | |
| | Satisfactory | | | | | | | | |
| | Needs Improvement | | | | | | | | |

| Q 25. Extra-Curricular activities like NCC, NSS, Cultural and Social activities * |
|---|
| ongoing in the College Mark only one oval. |
| Excellent |
| Very Good |
| Good |
| Satisfactory |
| Needs Improvement Q 26. Discipline in the College * |
| Mark only one oval. |
| Excellent |
| Very Good |
| Good |
| Satisfactory |
| Needs Improvement |
| Q 27. Value based education provided by the College * |
| Mark only one oval. |
| Excellent |
| Very Good |
| Good |
| Satisfactory |
| Needs Improvement Q 28. Sports facilities of the College * |
| Mark only one oval. |
| Excellent |
| Very Good |
| Good |
| Satisfactory |
| Needs Improvement |

| Q 29. Initiative taken by the College for conducting online activities | * |
|--|---|
| (Workshops, Webinar, Expert lectures, etc) during this pandemic. | |
| Mark only one oval. | |
| Excellent | |
| Very Good | |
| Good | |
| Satisfactory | |
| Needs Improvement | |

Student's Feedback Analysis Sheet 2022-23

Percentage wise Analysis Report Total Number of Feedbacks – 121

Course and Teaching Evaluation

| Q. no. | Question | Strongly Agree | Agree | Neutral | Strongly Disagree | Disagree |
|--------|--|-------------------|-------|---------|----------------------|----------|
| 1. | The course was organized in a manner that helped to understand the underlying concepts | 31.4% | 54.5% | 12.4% | 0.8% | 0.8% |
| 2. | The course gave the student confidence to do more advanced work in the subject | 25.6% | 58.7% | 13.2% | 0.8% | 1.7% |
| 3. | The syllabus was taught thoroughly in the class | 38% | 44.6% | 12.4% | 2.5% | 2.5% |

| 4. | The internal assessment system (CCE) was fairly operated | 42.1% | 48.8% | 6.6% | 0.8% | 1.7% |
|----|--|-------|-------|-------|------|------|
| 5. | Information Technology is effectively used in teaching | 21.5% | 52.9% | 17.4% | 3.3% | 5% |
| 6. | The environment of the college is eco friendly | 38.8% | 47.9% | 12.4% | 0.8% | 0.1% |

Students Feedback on Teachers

| Q. no. | Question | Excellent | Very Good | Good | Satisfactor | Needs |
|--------|---|-----------|-----------|------|-------------|-----------------|
| | | | | | y | Improvemen t |
| 7. | How well the teacher prepares for Online/Offline class? | 39.7% | 28.1% | 23.1 | 6.6% | 2.5% |
| 8. | How well was the teacher able to communicate? | 47.9% | 25.6% | 22.3 | 1.7% | 2.5% |
| 9. | Accessibility of the teacher in and out of the class? | 36.4% | 30.6% | 25.6 | 7.4% | 0% |
| 10. | Sincerity and commitment of the teacher? | 48.8% | 26.4% | 20.7 | 1.6% | 2.5% |
| 11. | Interest generated by teacher in the subject: | 43% | 28.1% | 24.8 | 3.3% | 0.8% |
| 12. | Attitude of teacher towards extracurricular activity: | 30.6% | 31.4% | 24.8 | 7.4% | 5.8% |

Students Support System

| 13. | What is your opinion about the library holding in the course? | 21.5% | 28.1% | 29.8% | 9.9% | 10.7% |
|-----|---|-------|-------|-------|------|-------|
| 14. | Laboratory and computer facilities available in the College: | 29.8% | 30.6% | 28.9% | 6.6% | 4.1% |
| 15 | The Advisor-advisee system of the College: | 42.1% | 27.3% | 23.1% | 5% | 2.5% |
| 16. | How do you find the College administrative staff? | 26.4% | 31.4% | 31.4% | 4.1% | 6.6% |
| 17. | Career and Placement related counselling, Workshops & lecture conducted in the College: | 19.8% | 32.2% | 32.2% | 8.3% | 7.4% |

Basic Facilities for Students

| Q. no. | Question | Excellent | Very Good | Good | Satisfactory | Needs Improvement |
|--------|---------------------------|-----------|--------------|-------|--------------|----------------------|
| 18. | Canteen | 9.9% | 9.9% | 31.4% | 10.7% | 38% |
| 19. | Drinking Water | 13.2% | 18.2% | 32.2% | 12.4% | 24% |
| 20. | Parking | 24% | 22.3% | 40.5% | 12.4% | 0.8% |
| 21. | Class rooms | 24% | 30.6% | 33.1% | 7.4% | 5% |
| 22. | Toilet | 16.5% | 16.5% | 42.1% | 8.3% | 16.5% |
| 23. | Health Care Facilities | 12.4% | 22.3% | 41.3% | 11.6% | 12.4% |

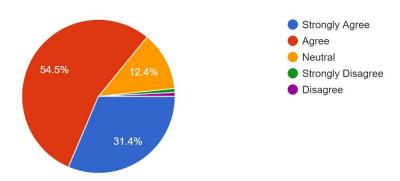
Students Progression

| Q. no. | Question | Excellent | Very Good | Good | Satisfactory | Needs Improvement |
|--------|--|-----------|--------------|-------|--------------|----------------------|
| 24. | Support by the College for availing Scholarships | 27.3% | 30.6% | 30.6% | 5.8% | 5.8% |
| 25. | Extra-Curricular activities like NCC, NSS, Cultural and Social activities ongoing in the College | 33.1% | 33.9% | 28.1% | 3.3% | 1.7% |
| 26. | Discipline in the College | 36.4% | 32.2% | 25.6% | 4.1% | 1.7% |
| 27. | Value based education provided by the College | 28.1% | 33.1% | 32.2% | 4.1% | 2.5% |
| 28. | Sports facilities of the College | 19.8% | 29.8% | 34.7% | 6.6% | 9.1% |
| 29. | Initiative taken by the College for conducting online activities (Workshops, Webinar, Expert lectures, etc) during this pandemic. | 22.3% | 34.7% | 34.7% | 4.1% | 4.1% |

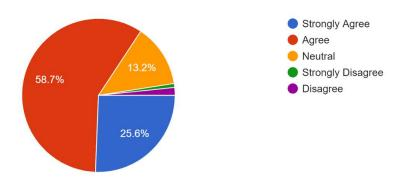
STUDENT'S FEEDBACK ANALYSIS

I. Course and Teaching Evaluation

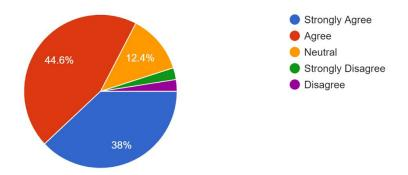
Q 1. The course was organized in a manner that helped to understand the underlying concepts 121 responses



2. The course gave the student confidence to do more advanced work in the subject 121 responses

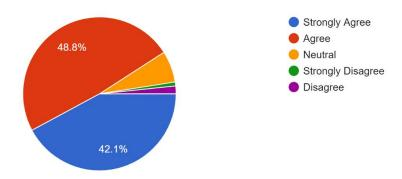


3.The syllabus was taught thoroughly in the class 121 responses



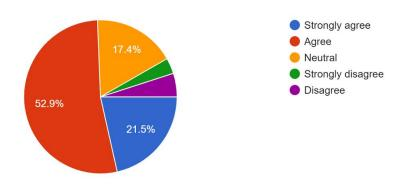
Q 4. The internal assessment system (CCE) was fairly operated

121 responses

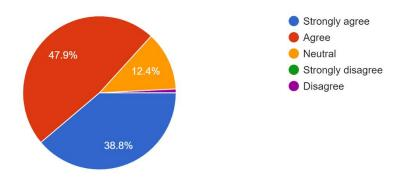


Q 5. Information Technology is effectively used in teaching

121 responses

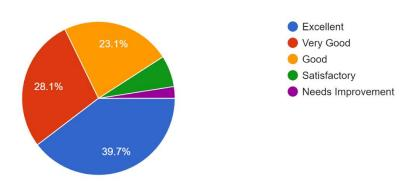


Q6. The environment of the college is eco friendly

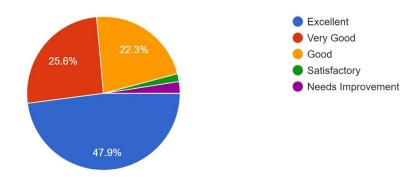


II. Student's Feedback on Teachers

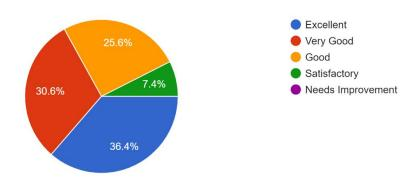
Q 7. How well the teacher prepares for Online/Offline class 121 responses



Q 8. How well was the teacher able to communicate? 121 responses

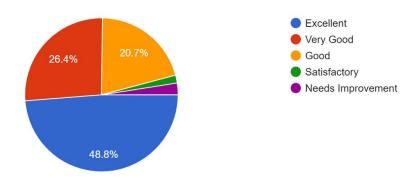


Q 9. Accessibility of the teacher in and out of the class? 121 responses



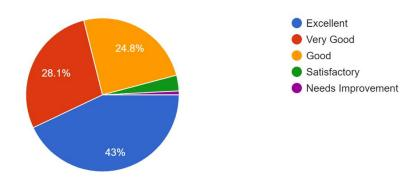
Q 10. Sincerity and commitment of the teacher?

121 responses

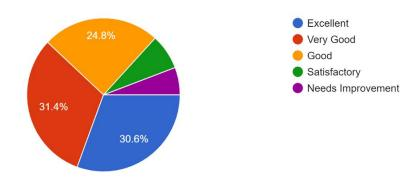


Q 11. Interest generated by teacher in the subject:

121 responses



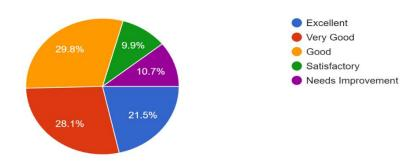
Q 12. Attitude of teacher towards extracurricular activity:



III. Student's Support System

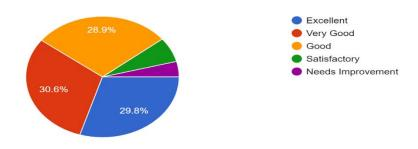
Q 13. What is your opinion about the library holding in the course?

121 responses

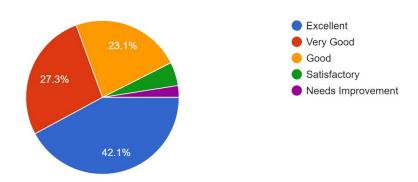


Q 14. Laboratory and computer facilities available in the College:

121 responses

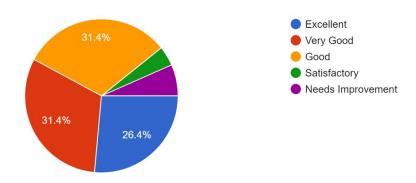


Q 15. The Advisor-advisee system of the College:

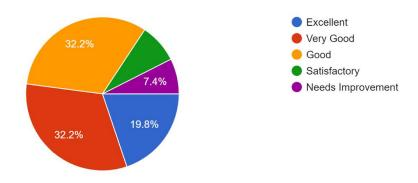


Q 16. How do you find the College administrative staff?

121 responses

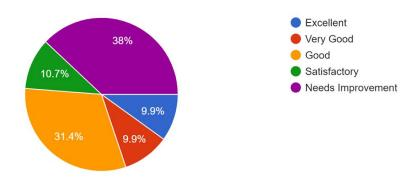


Q 17. Career and Placement related counselling, Workshops & lecture conducted in the College:

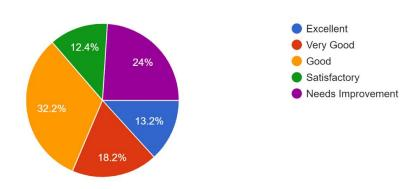


IV. Basic Facilities for Students

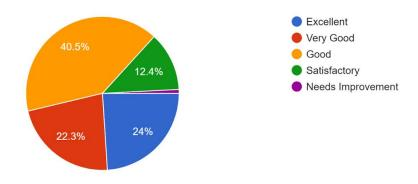
Q 18. Canteen 121 responses



Q 19. Drinking Water

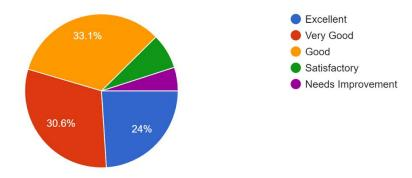


Q 20. Parking 121 responses



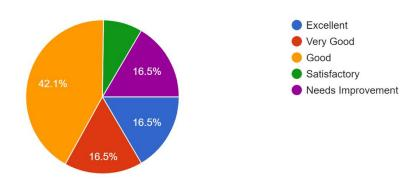
Q 21. Class rooms

121 responses

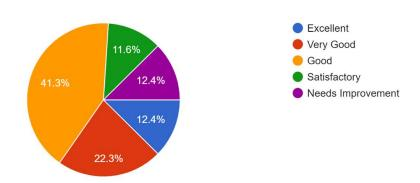


Q 22. Toilet

121 responses

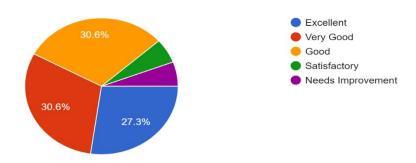


Q 23. Health Care Facilities

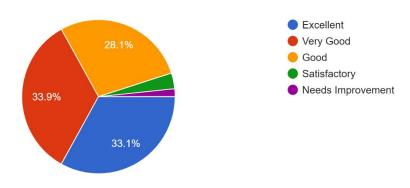


V. Students Progression

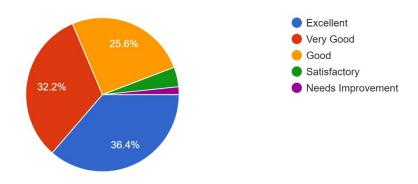
Q 24. Support by the College for availing Scholarships 121 responses



Q 25. Extra-Curricular activities like NCC, NSS, Cultural and Social activities ongoing in the College 121 responses

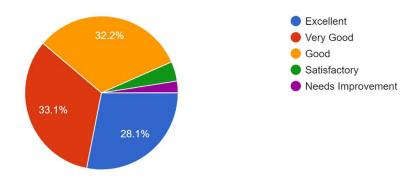


Q 26. Discipline in the College



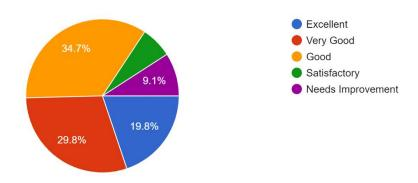
Q 27. Value based education provided by the College

121 responses

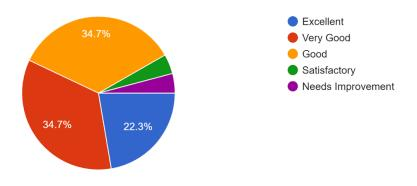


Q 28. Sports facilities of the College

121 responses



Q 29. Initiative taken by the College for conducting online activities (Workshops, Webinar, Expert lectures, etc.) during this pandemic.



Analysis Report of the Students' Feedback

The following are the observation on student's feedback:

- 1. Course and Teaching Evaluation: -
 - Course design is in coordination with current challenges.
 - Majority of students agreed that the syllabus taught provides them the confidence and basic concepts for higher studies.
 - Evaluation of students was also conducted fairly.
 - 80% students agreed that use of information technology is effective and paper is reused there by adhering to green principles

2. Students Feedback on Teaching: -

- Teachers are well experienced about their subjects and possess excellent communication skill.
- Teachers are accessible throughout college hours and beyond.
- Teachers are very committed to imparting valuable knowledge.
- More than 70% students believe that teachers are able to generate interest through various teaching methodologies.
- Students are also encouraged for extra-curricular activities.

3. Student's Support System: -

- Students are satisfied with Library, Laboratory and infrastructure.
- The Advisor advisee system provides mentoring to students and is well appreciated.
- Career placement of student is good but needs more campus drives.
- Regular counselling about different career possibilities is done through expert sessions & workshops.

4. Basic Facilities: -

- Clean drinking water, adequate parking, clean washrooms & Classrooms are found to be good, but Canteen needs improvement.
- Basic Health aid facilities are provided on regular basis.

5. Student Progression: -

- Extra-curricular activities like NCC, NSS, sports, Conferences, workshops are well appreciated.
- Discipline and Value based education remarked excellent by the students.

Report has been prepared by:

- 1. Dr. Neena Chatterjee
- 2. Dr. Geeta Gupta
- 3. Dr. Shalu Saxena
- 4. Mrs. Chhaya Makhijani
- 5. Dr. Varsha Saxena
- 6. Dr. Neera Shukla